Affiniti 70 It understands your everyday





You always go above and beyond to provide the best care to your patients. But you are expected to do so with less time, fewer resources, and higher patient volumes. The care you want to provide deserves tools that can set you ahead and stay ahead.





Introducing Philips Affiniti 70

It understands your everyday

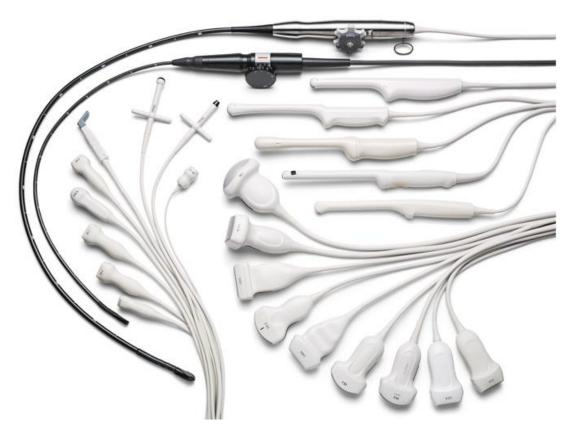
Engineered for efficiency and reliability, and powered by Philips proven performance, Affiniti 70 brings you outstanding image quality, advanced features, and walk-up usability. All in an elegant, easy-to-use design with the broad applicability you need.

New Philips Affiniti 70 It understands your everyday.





Philips Affiniti 70 Superb Clinical Versatility

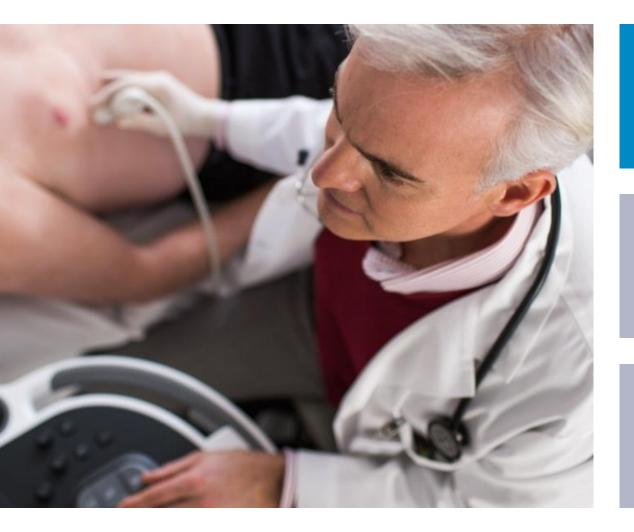


Philips Affiniti supports a wide range of small, light-weight transducers that can be shared across our premium EPIQ, Sparq, CX30, and CX50 compact systems.

- Abdominal
- Obstetrical
- Fetal echo
- Cerebrovascular
- Peripheral vascular
- Abdominal vascular
- Temporal TCD
- Gynecological and fertility
- Small parts and superficial
- Musculoskeletal
- Pediatric general imaging
- Prostate
- Adult echocardiography
- Pediatric echocardiography
- Stress echocardiography
- Adult transesophageal
- Surgical imaging
- Interventional imaging
- Contrast imaging
- Bowel imaging
- Elastography

Philips Affiniti 70

Workflow meets wow



CONFIDENT THROUGHPUT

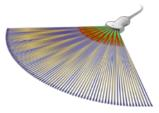
EXPERIENCE

TOTAL COST OF OWNERSHIP

Affiniti 70 for General Imaging



A powerful combination of performance and workflow to help you make a quick confident diagnosis



Transducer technology

C5-1, C9-2, L12-3, S5-1, C10-3v PureWave C6-2, L18-5, L12-5, L12-4, S4-2, C9-4v

PureWave

Increased penetration in technically difficult patients (TDP) so that **one transducer can provide detailed resolution and diagnostic confidence on easy patients as well as TDPs.**

Broadband

Great image quality and detailed resolution for **diagnostic confidence** at a low price point.



Tissue-Specific Preset (TSP)

The combination of transducer optimization for specific exams, along with Affiniti 70 precision beamforming provide excellent image quality with **little or no need for image adjustment.**



All the capabilities needed for day-to-day applications, plus advanced features and automation that enhance exam efficiency and simplify workflow.

- Elastography, CEUS
- Auto Doppler, AutoSCAN, SmartExam

Improving Diagnostic Confidence on Technically Difficult Patients

Philips Affiniti 70 ultrasound system delivers PureWave imaging across all major clinical segments

Affiniti 70 is the only system in its class with PureWave imaging across all major clinical segments. PureWave transducers are designed to increase penetration in technically difficult patients, so that each transducer can provide diagnostic confidence on easy patients as well as difficult patients.

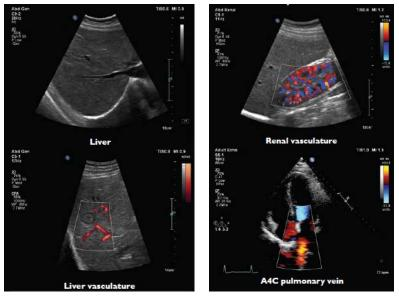
Transducers include:

- PureWave C5-1 and C9-2 for abdominal and OB exams
- PureWave S5-1 for cardiology and transcranial applications
- PureWave C10-3v for early obstetrical and gynecological exams

7








Philips Affiniti 70

Elastography

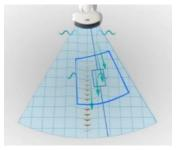


More definitive clinical information about tissue stiffness

- Affiniti 70 is the only system in its class that supports both strain and shear wave elastography to assess tissue stiffness; highly sensitive strain imaging requires no external compression and can be used to assess relative tissue stiffness across a variety of applications, including small parts, breast, and gynecology
- ElastPQ shear wave elastography utilizes unique pulsing schemes to generate and measure the propagation speed of shear waves through tissue, which produces an absolute measure of tissue stiffness that has proven helpful to clinicians in assessing diseases such as liver fibrosis; easy to use and reproducible, ElastPQ shear wave is a simple and easy method to help monitor patients at risk for liver disease and potentially reduce the number of painful and expensive biopsy procedures



Strain elastography



Shear wave elastography



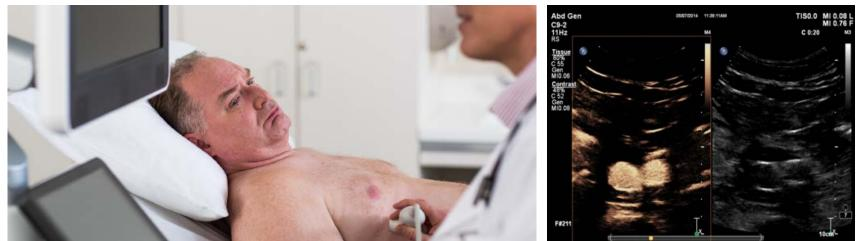
Philips Affiniti Contrast enhanced ultrasound (CEUS)*



With Affiniti 70, you can easily add contrast-enhanced ultrasound (CEUS) to nearly any exam. Affiniti 70 provides immediate optimization of CEUS studies and exceptional performance across multiple agents and applications, which allows for dynamic assessment of organ and tumor perfusion in real time.









Philips Affiniti 70



2D Anatomical Intelligence

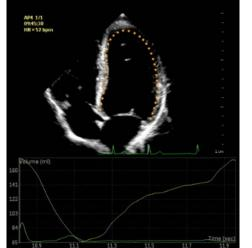
Automation that leads to everyday efficiency.

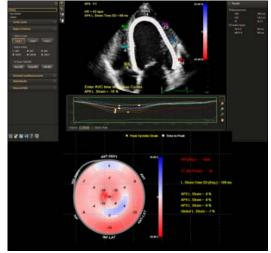
a2DQ^{A.I.} for AutoEF

- Rapid access to validated 2D EF and volumes—calculated using Biplane Simpsons Method of Disks
- Fast—10 seconds to get EF

aCMQ^{A.I.} for GLS and EF

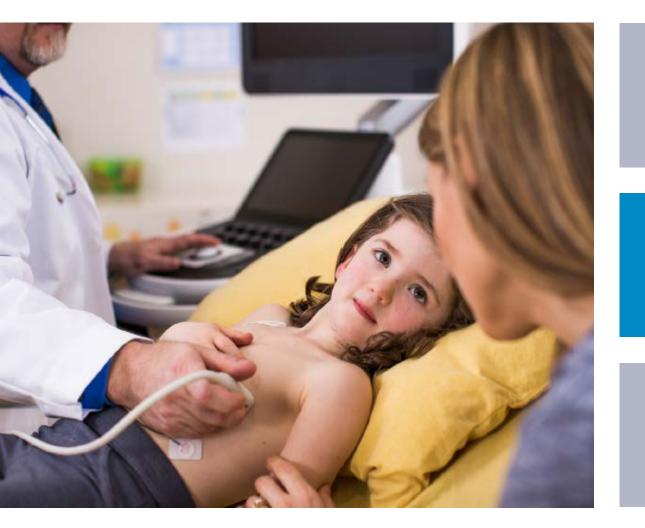
- Rapid access to Global Longitudinal Strain from all 3 apical views
- AutoEF calculated simultaneously with no extra steps





Philips Affiniti 70 Comfort meets competence





CONFIDENT THROUGHPUT

EXPERIENCE

TOTAL COST OF OWNERSHIP



Philips Affiniti 70



Designed around your everyday with walk-up usability, ergonomics, and mobility



Walk-up usability

Users with ultrasound experience **require minimal training on system use** to be able to complete an exam.

Intuitive tablet-like interface reduces reach and button pushes.



Ergonomics

180 degrees of articulation for the control panel and **largest** in its class **21.5" monitor (54.6 cm)** allow for scanning comfort. **Library quiet**.

Easy clip, our innovative cable management solution, keeps cables **tangle- and damage-free**, while decreasing cable strain for improved comfort while scanning.



Mobility


One of the **lightest in its class**, at just **184 pounds (83.5 kg)**, Affiniti 70 can be easily transported.

Wake the system from **sleep mode** and start scanning in just seconds.



Philips Affiniti 70

A smart investment



CONFIDENT THROUGHPUT

EXPERIENCE

TOTAL COST OF OWNERSHIP



Reliability, sustainability, and support services to enhance your ownership experience

Philips Affiniti 70

Enhanced serviceability and durability

Affiniti features a **superior** modular design for improved reliability, rapid repair, and enhanced system uptime.

The system is built to last for the daily rigors of high patient volume with 4,500 hours of rigorous system testing.

Support services*

Predictive service models

such as proactive monitoring, remote desktop provide high system availability and enhanced workflow.

Service support, financing programs and educational offerings give you peace of mind to get the most out of your system.

Energy-efficient

Affiniti 70 consumes less energy than a toaster, and may help you save on energy and cooling costs.

It consumes nearly 60% less energy than its predecessor.







DHIIDS

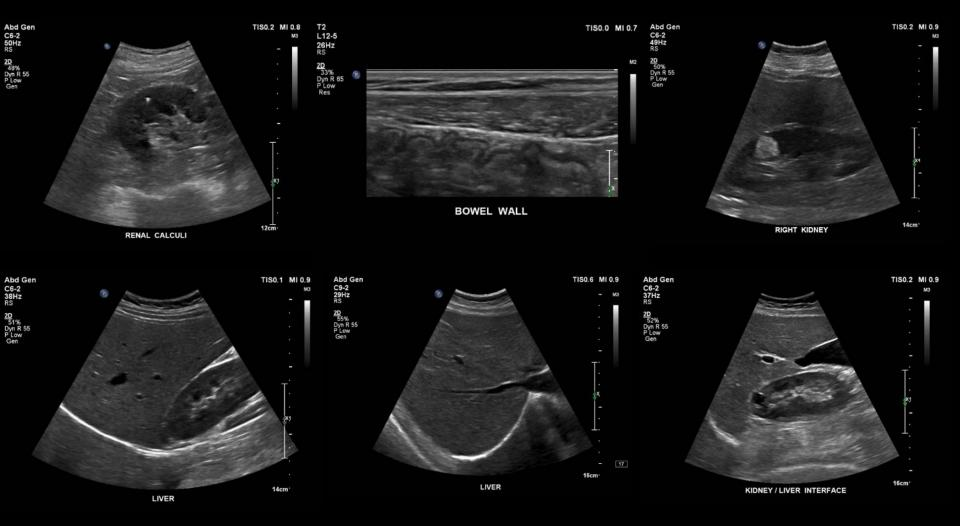


Philips Affiniti 70 It understands your everyday.



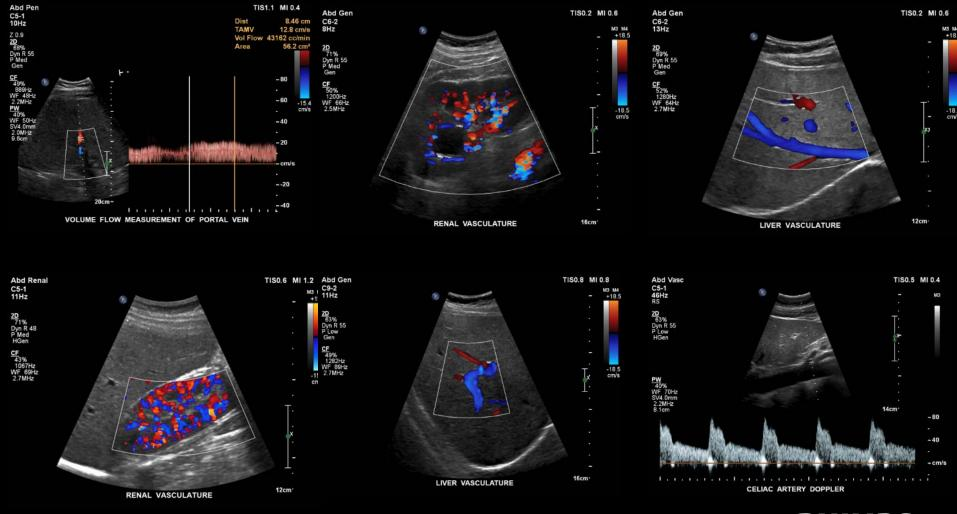


Abdominal

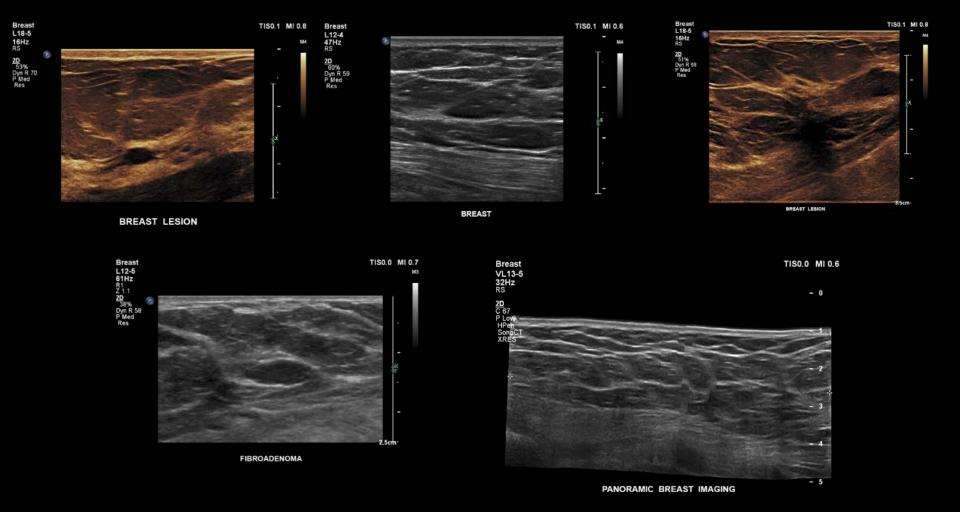




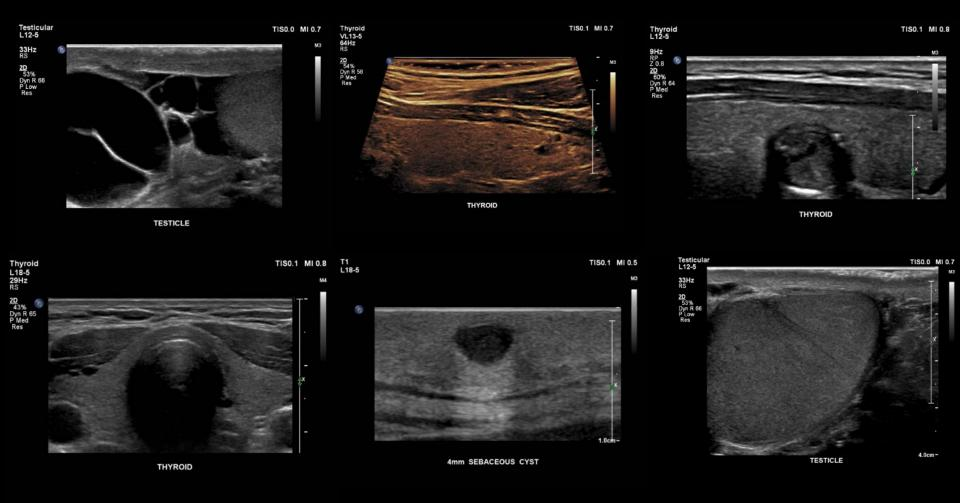
Abdominal Vascular



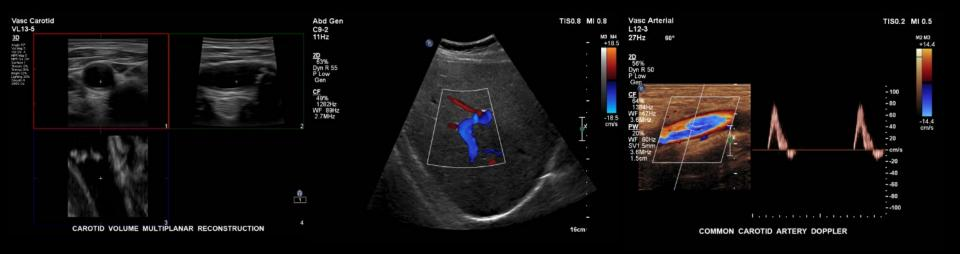
Breast

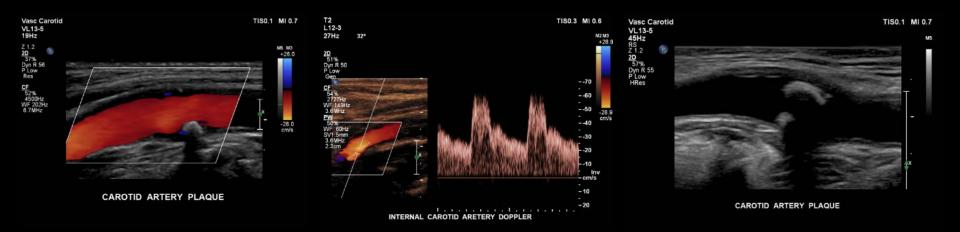


Small Parts

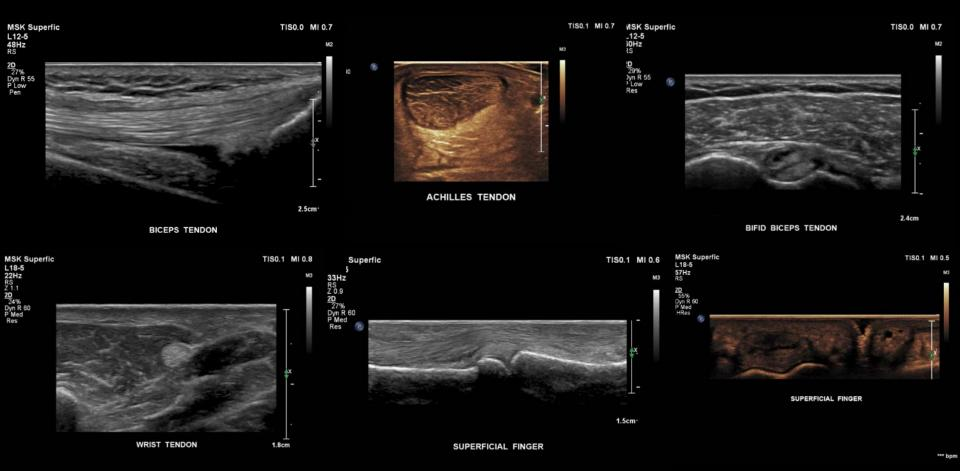


Vascular

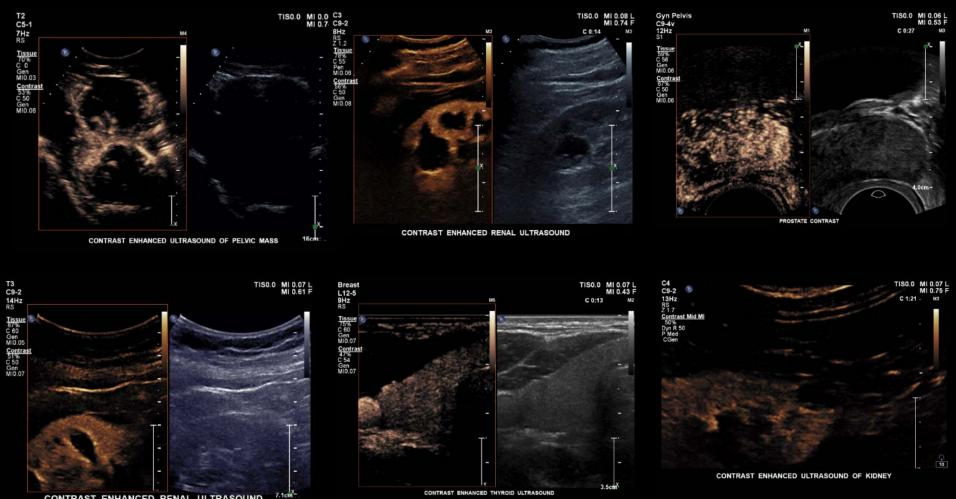




Musculoskeletal

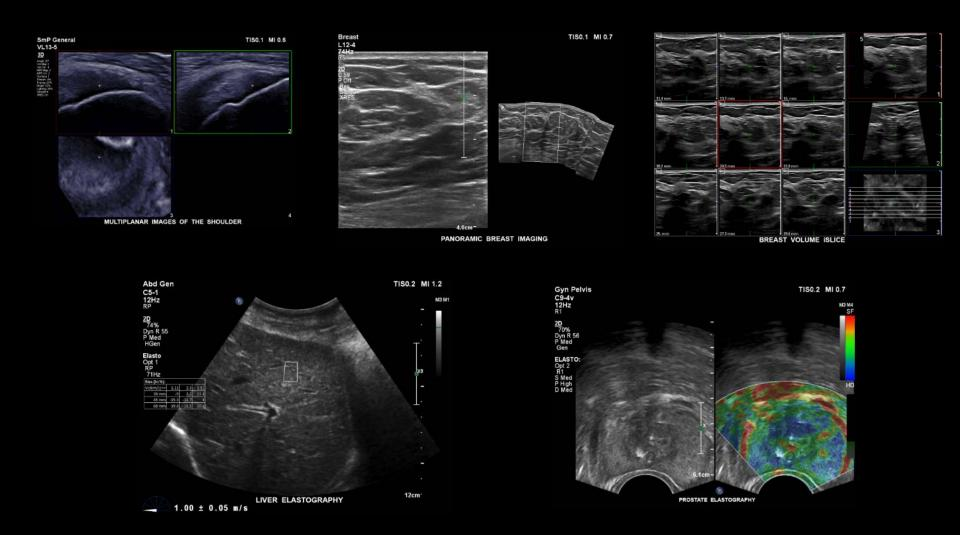


GI Contrast



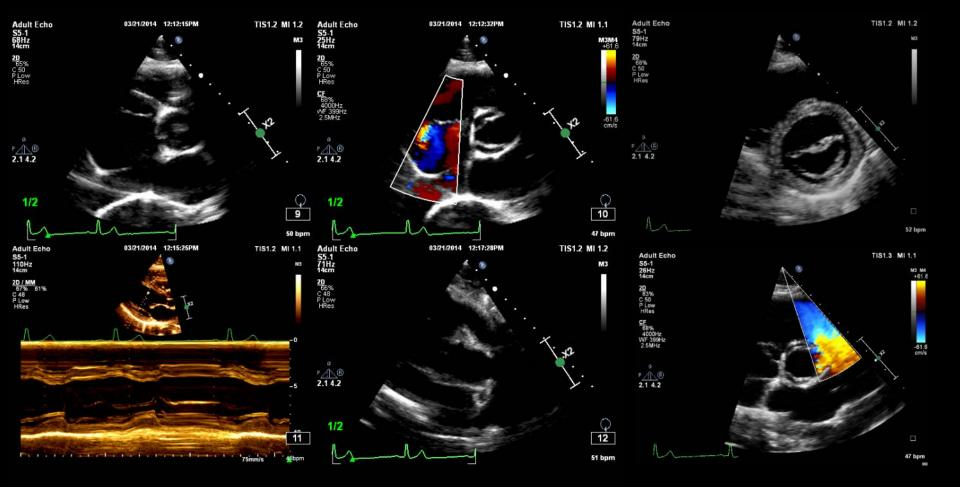
CONTRAST ENHANCED RENAL ULTRASOUND

Advanced Features



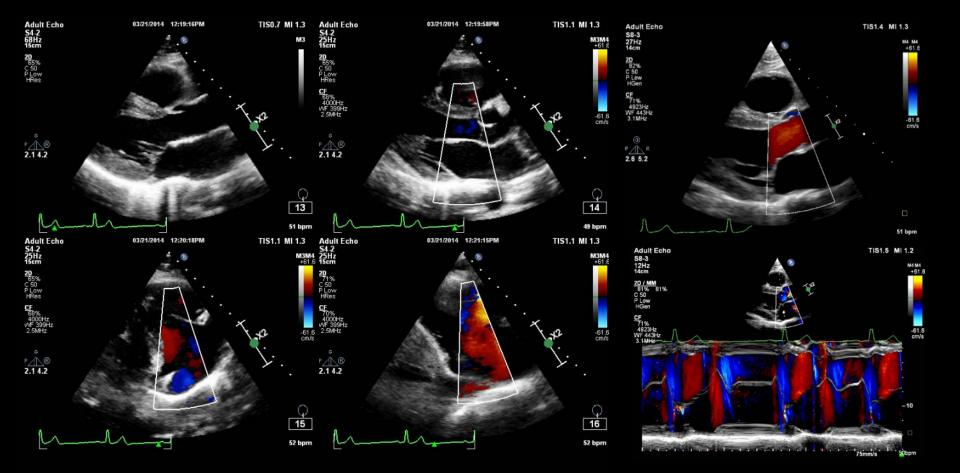


Adult Echo

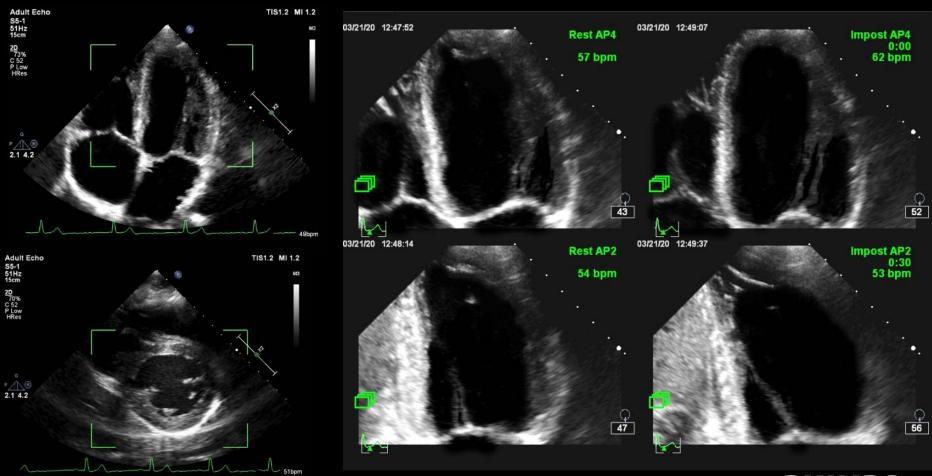




Pediatric Echo

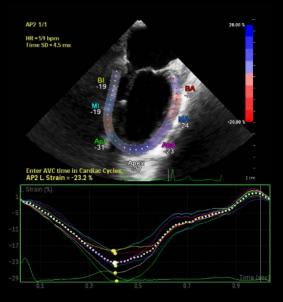


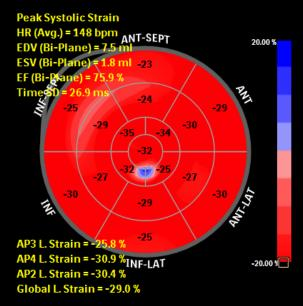
Stress Echo





Advanced Features — Quantification

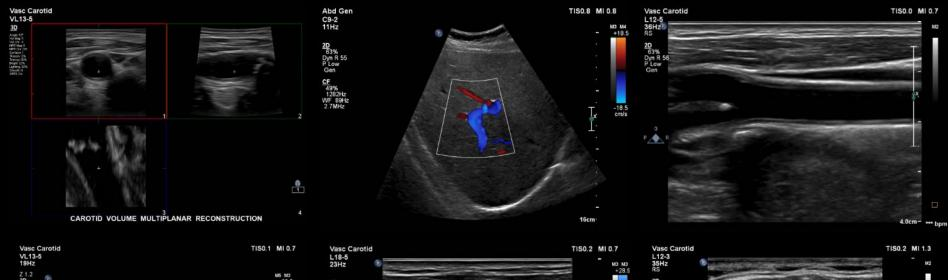


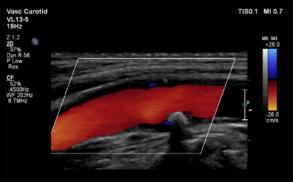






Vascular





CAROTID ARTERY PLAQUE

